

# Nike Dry Essential Solid Polo NKBV6042




A no-nonsense look for any occasion, this must-have polo is built with Dri-FIT moisture management technology to help you stay dry, regardless of the venue. Design details include a self-fabric collar, dyed-to-match buttons and open hem sleeves. Features a two-button placket and back seaming detail. A contrast Swoosh design trademark is embroidered on the left sleeve. Made of 4.5-ounce, 100% polyester Dri-FIT fabric.

#### **CARE INSTRUCTIONS**

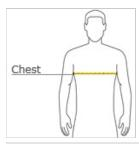
Care instructions. Machine wash cold (30c). Wash inside out; wash with like colors, do not use softeners, do not use bleach, tumble dry low, do not iron, do not dry clean.







### **HOW TO MEASURE**



#### CHEST WIDTH

Measure under the arm and around the fullest part of the chest with arms down, keeping tape horizontal.

#### SIZE CHART

	XS	S	М	L	XL	2XL	3XL	4XL
Chest	32-35	35-37 1/2	37 1/2-41	41-44	44-48 1/2	48 1/2 -53 1/2	53 1/2 - 58	58-63


## COLOR INFORMATION



Black PMS PROCESS BLACK C



Game Royal Mi PMS 661C PM



Midnight Navy University Blue PMS 2767C PMS 279C



University Red PMS 200C



White PMS WHITE